

Specification

Customer's Name:				
Product Materia	il No. :			
Model No. :	LF-GDE008YG(L)			
Version:	V1.1			

Customer Approval

Examined by	Reviewed by	Approved by

LIFUD Approval

Drafted by	Reviewed by	Approved by
Zhang Yuanyun	Liao Xinggao	Zhong Chunlin

Full Model Numbers Required by the Customer

Full model No.	Full model No.	
Full model No.	Full model No.	

E.C. List

Version	Description of Change	R&D	Date
0.1	Initial release	Lin Kaifan	5 DEC 2018
1.0	Formal release	Zhang Yuanyun	26 APR 2019
1.1	Revised some parameters	Liao Xinggao	8 JUL 2019

Lifud Technology Co., Ltd.

Building B, Kutto Industrial Park, No.26 Xinhe Road, Xinqiao Street, Bao'an District, Shenzhen, China 518104





1. Product Description

LF-GDE008YG(L) series is an 8W constant current LED driver. It has Triac dimming function It's compatible with main trailing-edge dimmers in the market. Its output current is adjustable via the DIP switch, from 300mA to 350mA. It has flicker free effect even during dimming, which provides comfortable lighting for users.

2. Product Features

- Constant current output. The output current can be adjusted via the DIP switch.
- Plastic casing. Suitable for Class II light fixtures
- Triac dimming
- Flicker free during dimming
- Warranty: 5 years (Please refer to the warranty condition.)
- Certificate: ENEC, CE, CB, RCM, CCC

3. Applications

- LED Down light
- LED Ceiling light



4. Electrical Characteristics

Model		LF-GDE008YG(L)		
	Output Voltage	12-22V (Within 15-22V, the dimming effect is the best.		
	Output Current	The output current can be adjusted via the DIP switch. Please refer to the DIP switch table.		
		300mA	350mA	
Output	Ripple Voltage	<1V (20MHz)		
Output	Current Accuracy	±6% @230VAC		
	Temperature Drift	±10%		
	Line Regulation	±6%		
	Start-up Time	230Vac <0.5S		
	Line Regulation	±6%		
	Input Voltage	220-240VAC (voltage limit : 198-264)	VAC)	
	Input Frequency	47-53Hz		
	Input Current	0.1A Max.		
	Power Factor	≥0.9@230VAC		
Input	THD	≤20%		
	Efficiency	≥75%@230Vac		
	Inrush Current	≤30A/350uS@230VAC (Max.)		
	Leakage Current	≤0.7mA		
	Stand-by Power Consumption	≤1W		
Protective	Open Circuit Protection	≤50V (Reconnecting the AC power supply is needed.)		
Features	Short Circuit Protection	Hiccup mode (Reconnecting the AC p	power supply is needed.)	
	Working Temperature	-30℃ ~ +50℃		
Environment	Working Humidity	20-90%RH (no condensation)		
Conditions	Storage Temperature/Humidity	-40°C ~ 80°C (six months under class I environment); 10-90%RH (no condensation)		
	Atmospheric Pressure	86-106KPa		
	Certificates	ENEC, CE, CB, RCM, CCC		
	Withstanding Voltage	I/P-O/P: 3.75KV, 5mA, 60s		
	Insulation Resistance	I/P-O/P: 500VDC, >100MΩ		
Safety & Norms	Surge Rating	IEC61000-4-5 (L-N: 0.5KV)		
	Safety Standard	EN61347, GB19510		
	EMI	EN55015, EN61000-3-2		
	EMS	EN61000-4-2, 3, 4, 5, 6, 8, 11; EN61547		



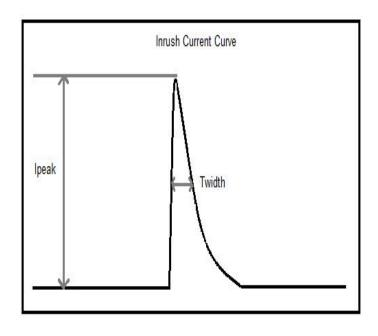
Others	IP Rating	IP20	
Others	Warranty Condition	5 years (Tc ≤ 87.4 °C)	
Testing Equipment	AC power source: CHROMA6530, digital power meter: CHROMA66202, Oscilloscope: Tektronix DPO3014, DC electronic load: M9712B, LED board, constant temperature and humidity chamber, lightning surge generator: Everfine EMS61000-5B, rapid group pulse generator: Everfine EMS61000-4A, spectrum analyzer: KH3935, hi-pot tester: TH9201B, light flicker analyzer: LFA-3000, etc.		
Testing Conditions	Unless otherwise stated, the parameters of the power factor and efficiency are the test results under the ambient temperature of 25°C and humidity of 50%, AC input of 230V and 90% load. The tests above were without connecting any dimmer.		
	1. It is recommended that customers should install overvoltage and undervoltage protection devices and surge protection devices in the power supply circuits of the light fixtures to ensure safety before connecting to electricity.		
Remarks	2. The PC cover, casing, end caps and other parts of the LED driver inside the LED light fixture must conform to UL94-V0 flammability standard or above.		
	3. As an accessory, the LED driver is not the only factor determining the EMC performance the LED light fixture. The structure and the wiring of the light fixture are also relevant. Thus it strongly recommended the LED light fixture manufacturer should re-confirm the EMC of the whole LED light fixture.		

5. Circuit Breaker & Relevant Parameters

Name	Value	Remark
Surge peak current (Ipeak)	2.53 A	Input voltage 230Vac
Surge half-peak time (Twidth)	34.8 us	Input voltage 230Vac, measure the time for Ipeak to drop to the half value.
Quantity of the same model driver that a type-B 16A circuit breaker can configure.	213 pcs	

This table shows the reference data of other types of circuit breakers.

type	rank	relative driver quantities	
	10A	134 pcs	
	13A	172 pcs	
В	16A	213 pcs	
	20A	266 pcs	
	25A	332 pcs	
	10A	221 pcs	
	13A	287 pcs	
С	16A	362 pcs	
	20A	443 pcs	
	25A	553 pcs	

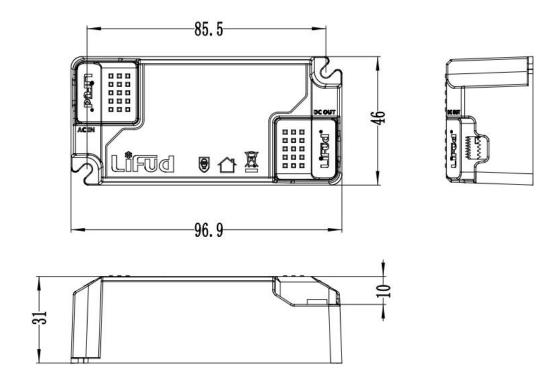




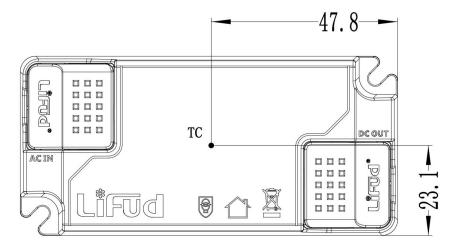
6. DIP Switch Table

DIP switch table				
Ta Vo DC Current 1 2				
50°C	12-22V	350mA	ON	_
50℃	12-22V	300mA	_	_

7. Dimensions (unit: mm, tolerance: +0.5mm)



8. TC Spot (on the upper casing)

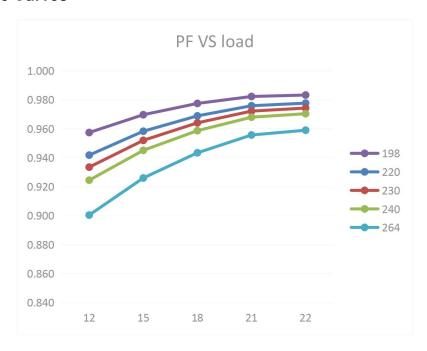


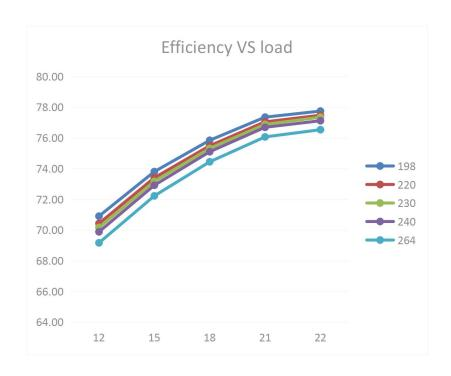


9. Packaging Specifications

LF-GDE008YG(L)			
packaging dimensions 385*285*210mm (L*W*H)			
quantity	15 pcs/layer; 90 pcs/ctn		
weight	0.064 kg±5%/pc; 6.364 kg±5%/ctn		

10. Product Feature Curves

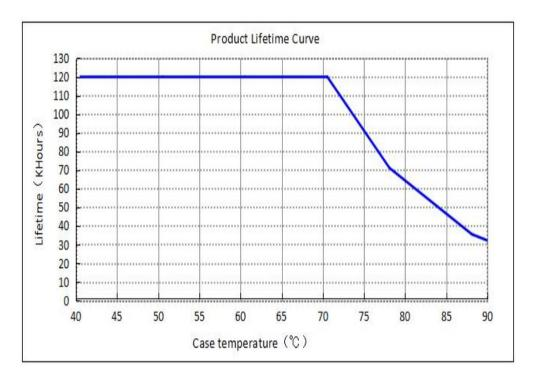




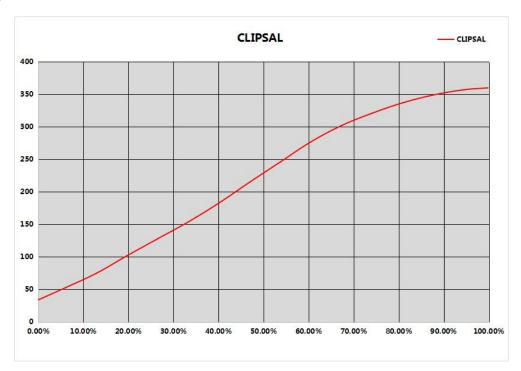


11. Lifetime Curve

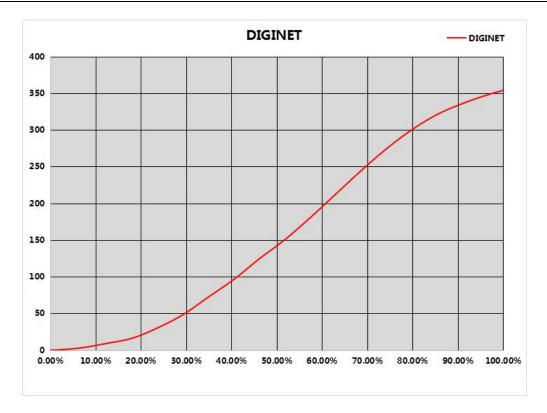
The curve below illustrates the driver's lifetime data when the its max. case temperature in an airtight space reaches 40° , 50° , 60° , 70° , 80° and 90° .



12. Dimming Curves







1. Verified by the LIFUD team, this driver is compatible with these dimmers:

·CLIPSAL: 32E450UDM ·DIGINET: MEDM

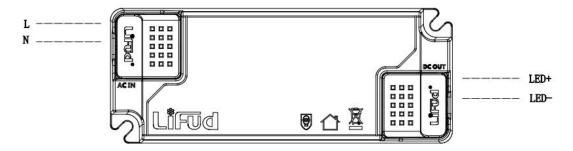
When starting up with a dimmer connected, there will be output current overshooting. The overshooting amplitude is shown as below. (Please choose proper LEDs according to their specifications. Feel free to contact LIFUD team for technical support.)

Output Valtage	Output Cu	ırrent
Output Voltage	300mA	350mA
12-15V start-up overshooting amplitude	≤35%	≤30%
15-22V start-up overshooting amplitude	≤15%	≤10%

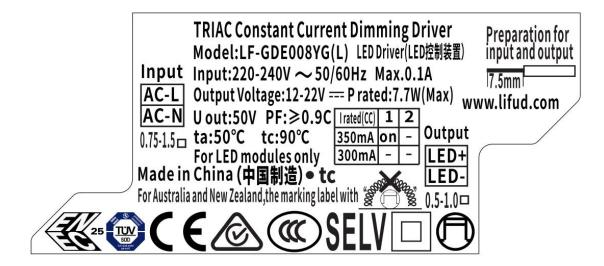
- 2. If end users do not use the dimmers mentioned above, it's necessary to test if the end users' dimmers are compatible with this driver. End users can conduct the test by themselves or they can send the dimmers to LIFUD team and LIFUD team will conduct the tests for them.
- 3. The signature of on this specification indicates that the customer has confirmed that this LIFUD driver is compatible with their dimmer. And thus LIFUD will not be responsible for any quality complaint caused by incompatible dimmers.



13. Wiring diagram



14. Label



Remark: The final interpretation right of the contents of this data sheet belongs to Lifud Technology Co., Ltd.